SB05W05C

ON Semiconductor®

http://onsemi.com

Schottky Barrier Diode

50V, 0.5A, Low IR, Monolithic Dual CP Common Cathode

Applications

- · Universal-use rectifier
- · High frequency rectification (switching regulators, converters, choppers)

Features

- Low forward voltage (VF max=0.55V)
- Fast reverse recovery time (t_{rr} max=10ns)

- · Low switching noise
- · Low leakage current and high reliability due to highly reliable planar structure
- · Small-sized package, permitting applied sets to be compact and slim

Specifications

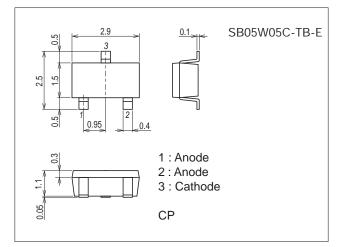
Absolute Maximum Ratings at Ta=25°C (Value per element)

Parameter	Symbol	Conditions	Ratings	Unit
Repetitive Peak Reverse Voltage	VRRM		50	V
Nonrepetitive Peak Reverse Surge Voltage	VRSM		55	V
Average Output Current	IO		500	mA
Surge Forward Current	I _{FSM}	50Hz sine wave, 1 cycle	5	А
Junction Temperature	Tj		-55 to +125	°C
Storage Temperature	Tstg		-55 to +125	°C

Stresses exceeding Maximum Ratings may damage the device. Maximum Ratings are stress ratings only. Functional operation above the Recommended Operating Conditions is not implied. Extended exposure to stresses above the Recommended Operating Conditions may affect device reliability.

Package Dimensions

unit: mm (typ) 7013A-006



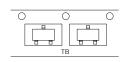
Product & Package Information

• Package

• JEITA, JEDEC : SC-59, TO-236, SOT-23, TO-236AB

• Minimum Packing Quantity: 3,000 pcs./reel

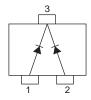
Packing Type: TB



Marking



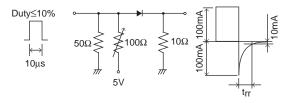
Electrical Connection



Electrical Characteristics at Ta=25°C (Value per element)

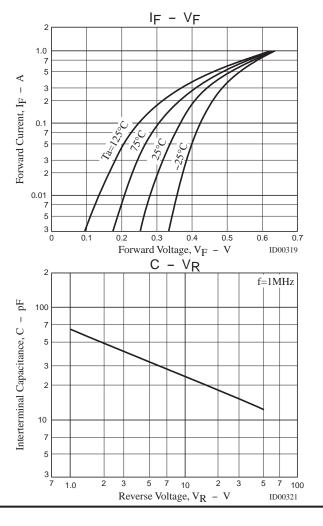
Parameter	Symbol	Conditions	Ratings			Unit
		Conditions	min	typ	max	UIII
Reverse Voltage	VR	I _R =200μA	50			V
Forward Voltage	VF	I _F =500mA			0.55	V
Reverse Current	IR	V _R =25V			50	μΑ
Interterminal Capacitance	С	V _R =10V, f=1MHz		24		pF
Reverse Recovery Time	t _{rr}	IF=IR=100mA, See specified Test Circuit.			10	ns
Thermal Resistance	Rth(j-a)			420		°C / W

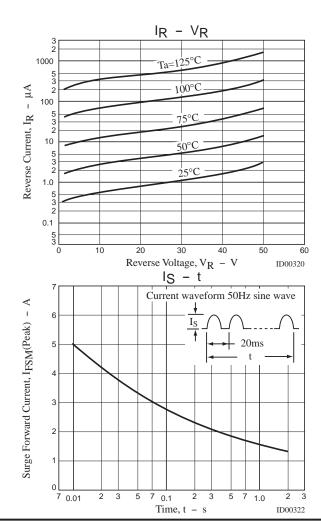
trr Test Circuit



Ordering Information

Device Package		Shipping	memo	
SB05W05C-TB-E	СР	3,000pcs./reel	Pb Free	



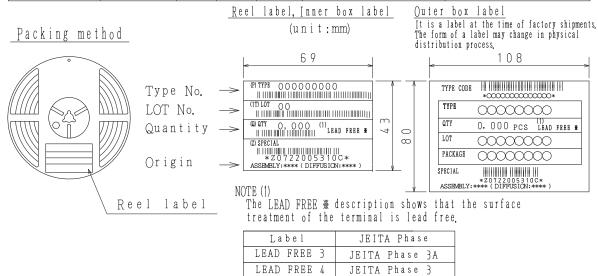


Embossed Taping Specification

SB05W05C-TB-E

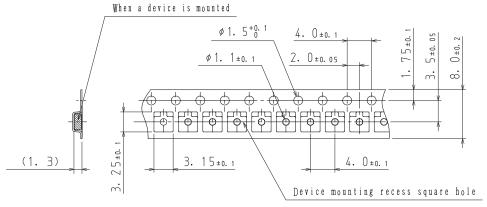
1. Packing Format

ſ	Package Name	Carrier Tape	Maximum Number of devices contained (pcs)			Packing format		
		Туре	Reel	Inner box	Outer box	Inner $BOX(C-1)$	Outer BOX (A-7)	
	СР	СР	3, 000	15, 000	90,000	5 reels contained	6 inner boxes contained	
						Dimensions:mm (external)	Dimensions:mm (external)	
						183×72×185	440×195×210	

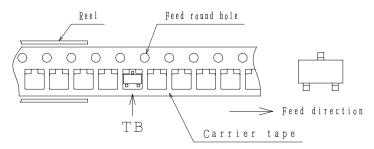


7. Taping configuration

2-1. Carrier tape size (unit:mm)



2-2. Device placement direction



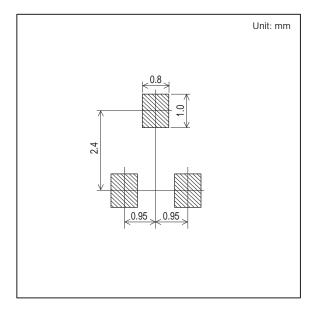
Those with one electrode terminal on the feed hole side·····TB

Outline Drawing

SB05W05C-TB-E

Mass (g) Unit 0.013 For reference mm 0. 1+0. 1 0. 5+0. 25 2. 9±0.15 A 3 1. 5±0. 15 2. 5±0. 2 0. 5-0. 15 0. 95 0. 3±0.1 1, 1±0, 15 0. 05±0.05 *1:Lot indication

Land Pattern Example



ON Semiconductor and the ON logo are registered trademarks of Semiconductor Components Industries, LLC (SCILLC). SCILLC owns the rights to a number of patents, trademarks, copyrights, trade secrets, and other intellectual property. A listing of SCILLC's product/patent coverage may be accessed at www.onsemi.com/site/pdf/Patent-Marking.pdf. SCILLC reserves the right to make changes without further notice to any products herein. SCILLC makes no warranty, representation or guarantee regarding the suitability of its products for any particular purpose, nor does SCILLC assume any liability arising out of the application or use of any product or circuit, and specifically disclaims any and all liability, including without limitation special, consequential or incidental damages. "Typical" parameters which may be provided in SCILLC data sheets and/or specifications can and do vary in different applications and actual performance may vary over time. All operating parameters, including "Typicals" must be validated for each customer application by customer's technical experts. SCILLC does not convey any license under its patent rights nor the rights of others. SCILLC products are not designed, intended, or authorized for use as components in systems intended for surgical implant into the body, or other applications intended to support or sustain life, or for any other application in which the failure of the SCILLC product could create a situation where personal injury or death may occur. Should Buyer purchase or use SCILLC products for any such unintended or unauthorized application, Buyer shall indemnify and hold SCILLC and its officers, employees, subsidiaries, affiliates, and distributors harmless against all claims, costs, damages, and expenses, and reasonable attorney fees arising out of, directly or indirectly, any claim of personal injury or death associated with such unintended or unauthorized use, even if such claim alleges that SCILLC was negligent regarding the design or manufacture of the part. SCILLC is an Equa